

MFMA Section 52 Quarterly Performance Assessment Report

2017/2018

Quarter 4 (01 April - 30 June 2018)

Table of Contents

| 1. | PURI | POSE | 2 |
|-----|-----------|--|----|
| 2. | LEGI | SLATIVE REQUIREMENTS | 2 |
| 3. | BACI | GROUND TO THE FORMAT AND MONITORING OF THE SDBIP | 2 |
| 3 | 3.1 | Format | 2 |
| 3 | 3.2 | Monitoring | 4 |
| 4. | ACTU | JAL PERFORMANCE FOR THE FOURTH QUARTER- 01 April – 30 June 2018 | 4 |
| 5. | OVE | RALL PERFORMANCE OF THE MUNICIPALITY | 5 |
| 6. | ACTU | JAL STRATEGIC PERFORMANCE AND CORRECTIVE MEASURES THAT WILL BE IMPLEMENTED | 9 |
| (| 5.1 | GOVERNANCE AND STAKEHOLDER PARTICIPATION | 9 |
| (| 5.2 | FINANCIAL SUSTAINABILITY | 11 |
| (| 5.3 | INSTITUTIONAL TRANSFORMATION | 14 |
| (| 5.4 | PHYSICAL INFRASTRUCTURE AND SERVICES | 16 |
| (| 5.5 | PLANNING AND ECONOMIC DEVELOPMENT | 20 |
| (| 5.6 | SAFETY AND ENVIRONMENTAL MANAGEMENT | 24 |
| (| 5.7 | SOCIAL AND COMMUNITY DEVELOPMENT | 26 |
| 7. | CON | CLUSION | 28 |
| | | | |
| Tal | ole 1: Ex | xplanation of colour codes | 3 |
| | | | |
| Gra | aph and | Hable 2: Overall performance per NKPA- 01 April – 30 June 2018 | 5 |
| | | I Table 3: Overall performance per MKPA- 01 April – 30 June 2018 | |
| | | Table 4: Overall performance per MKPA- 01 July 2017 – 30 June 2018 | |
| Gra | aph and | Table 5: Overall performance per Municipal Department- 01 April – 30 June 2018 | 8 |
| | | | |

© Drakenstein Municipality Civic Centre Bergriver Boulevard PAARL 7622

Phone: 021 807 4615 • Email: mm@drakenstein.gov.za

Disclaimer

This Quarterly Performance Assessment Report is based on reported information only, and is un-audited. This report is subject to change on finalisation of the internal Performance Audit Report for the 4th Quarter of the 2017/2018 financial year.

1. PURPOSE

(a) The purpose of the report is to inform Council with regard to the progress made with the implementation the of the Key Performance Indicators (KPIs) in the realisation of the development priorities and objectives as determined in the Municipality's Integrated Development Plan (IDP); as well as in the Top Layer (TL) Service Delivery and Budget Implementation Plan (SDBIP) for the fourth quarter (01 April – 30 June 2018) of the 2017/2018 financial year.

2. LEGISLATIVE REQUIREMENTS

- (a) The SDBIP is defined in terms of Section 1 of the Local Government: Municipal Finance Management Act, 56 (Act 56 of 2003) (MFMA), and the format of the SDBIP is prescribed by the MFMA Circular 13.
- (b) Section 41(1)(e) of the Local Government: Municipal Systems Act, 32 (Act 32 of 2000) (MSA), prescribes that a process must be established to regularly report to Council.
- (c) This report is a requirement in terms of Section 52 of the MFMA which provide for:
 - The Executive Mayor, to submit to council within 30 days at the end of each quarter, a report on the implementation of the budget and financial state of affairs of the municipality; and
 - The Accounting Officer, while conducting the above, must take into account:
 - ✓ Section 71 Reports; and
 - ✓ Performance in line with the Service Delivery and Budget Implementation Plans.

3. BACKGROUND TO THE FORMAT AND MONITORING OF THE SDBIP

3.1 Format

- (a) The Municipality's SDBIP consists of a Top Layer (TL) as well as a Departmental Plan for each Department.
- (b) For purposes of reporting, the TL SDBIP is used to report to Council and the Community on the organisational performance of the Municipality.
- (c) The TL SDBIP measures the achievement of performance indicators with regards to the provision of basic services as prescribed by Section 10 of the Local Government: Municipal Planning and Performance Regulations of 2001, National Key Performance Areas and Strategic Objectives as detailed in the Integrated Development Plan (IDP) of the Drakenstein Municipality. The Top Layer SDBIP 2017/2018 was approved by the Executive Mayor on 28 June 2017.

- (d) The Departmental SDBIP measures the achievement of performance indicators that have been determined with regard to operational service delivery within each department and have been aligned with the Top Layer SDBIP. The Departmental Plans have been approved by the Municipal Manager.
- (e) The Quarterly Performance Assessment Report is structured to report on the seven (7) Municipal Key Performance Areas.
- (f) The overall assessment of actual performance against targets set for the key performance indicators as documented in the SDBIP are illustrated in terms of the following assessment methodology:

| Colour | Category | Explanation | | | | | | |
|--------|------------------------|---|--|--|--|--|--|--|
| | KPI Not Yet Measured | KPI's with no targets or actual results for the selected period | | | | | | |
| | KPI Not Met | Actual vs. target less than 75% | | | | | | |
| | KPI Almost Met | Actual vs. target between 75% and 100% | | | | | | |
| | KPI Met | Actual vs. target 100% achieved | | | | | | |
| | KPI Well Met | Actual vs. target more than 100% and less than 150% achieved | | | | | | |
| | KPI Extremely Well Met | Actual vs. target more than 150% achieved | | | | | | |

Table 1: Explanation of colour codes

- (g) The Performance Management System is a web-based system and it uses, as its basis, the approved SDBIP. The SDBIP is a layered plan comprising Top Layer SDBIP and Departmental SDBIPs.
- (h) Performance reports on the Top Layer SDBIP are submitted to the Mayoral Committee and Council on a quarterly, half yearly (Mid-year Budget and Performance Assessment Report) and annual basis (annual amendments to the Top Layer SDBIP must be approved by Council following the submission of the Mid-year Budget and Performance Assessment Report and the approval of the adjustments budget).
- (i) This non-financial part of the report is based on the Top Layer SDBIP 2017/2018 and comprises the following:
 - Summary of the overall performance of the Municipality in terms of the National Key Performance Areas of Local Government;
 - Summary of the overall performance of the Municipality in terms of the seven
 Municipal Key Performance Areas; and
 - A detailed performance review per Municipal Key Performance Area (MKPA).

3.2 Monitoring

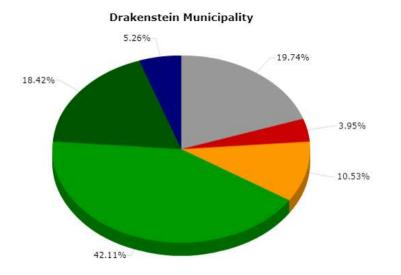
- (a) The web-based performance management system that is updated monthly with actual performance.
- (b) The system closes every month between the 10th to the 15th day for updates of the previous month's actual performance as a control measure to ensure that performance is updated and monitored on a monthly basis. No access is available to a month's performance indicators after closure of the system. This is to ensure that the level of performance is consistent for a particular period in the various levels at which reporting takes place. Departments must motivate to the Municipal Manager should they require the system to be re-opened once the system is closed.
- (c) Performance evaluations are also conducted on or before the 15th of each month after the end of the quarter.
- (d) The system provides management information in graphs and indicates actual performance against targets. The graphs provide a good indication of performance progress and where corrective action is required.
- (e) The system requires key performance indicator owners to update performance comment for each actual result captured, which provides a clear indication of how the actual was calculated/ reached and serves as part of the portfolio of evidence (POE) for auditing purposes.
- (f) In terms of Section 46(1)(a)(iii) of the MSA the Municipality must reflect annually in the Annual Performance Report on measures taken to improve performance, in other words targets not achieved. The system utilised requires **corrective actions** to be captured for **targets not achieved**.

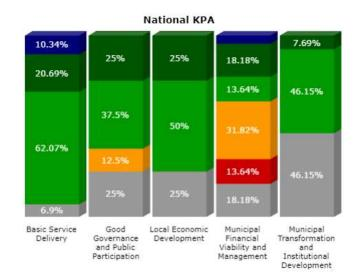
4. ACTUAL PERFORMANCE FOR THE FOURTH QUARTER- 01 April – 30 June 2018

- (a) The Top Layer SDBIP contains performance indicators per Municipal Key Performance Area and comments with corrective measures with regard to targets not achieved.
- (b) A detailed analysis of actual performance for the fourth quarter of the financial year 2017/2018 is provided for in section 6 of this report.
- (c) Overall performance (dashboard display) per National and Municipal Key Performance Areas will be provided for in section 5 of this report.

5. OVERALL PERFORMANCE OF THE MUNICIPALITY

(a) Dashboard summary per National Key Performance Area (NKPA) for the period 01 April – 30 June 2018.

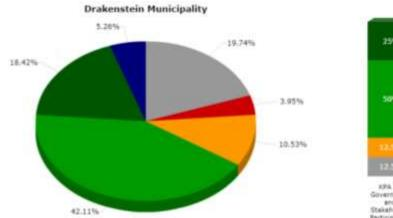


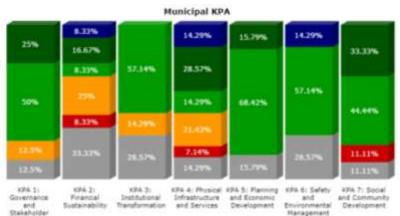


| | | | | National K | (PA | |
|--------------------------|------------|---|-----------|-------------------------------|--|---|
| Drakenstein Municipality | | Basic Service Delivery Good Governance and Public Participation | | Local Economic Development | Municipal Financial Viability and Management | Municipal Transformation and Institutional Development |
| KPI Not Yet Measured | 15 (19.7%) | 2 (6.9%) | 2 (25%) | 1 (25%) | 4 (18.2%) | 6 (46.2%) |
| KPI Not Met | 3 (3.9%) | - | - | - | 3 (13.6%) | - |
| KPI Almost Met | 8 (10.5%) | - | 1 (12.5%) | - | 7 (31.8%) | - |
| KPI Met | 32 (42.1%) | 18 (62.1%) | 3 (37.5%) | 2 (50%) | 3 (13.6%) | 6 (46.2%) |
| KPI Well Met | 14 (18.4%) | 6 (20.7%) | 2 (25%) | 1 (25%) | 4 (18.2%) | 1 (7.7%) |
| KPI Extremely Well Met | 4 (5.3%) | 3 (10.3%) | - | - | 1 (4.5%) | - |
| Total: | 76 | 29 | 8 | 4 | 22 | 13 |

Graph and Table 2: Overall performance per NKPA- 01 April – 30 June 2018

(b) Dashboard summary per Municipal Key Performance Area (MKPA) for the period 01 April – 30 June 2018.

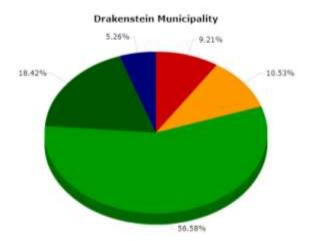


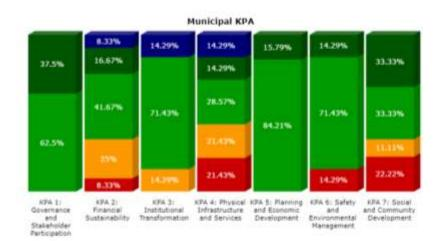


| | | | | 1 | Municipal KPA | | | |
|---------------------------|---------------|--|---|-----------|---|--|---|--|
| Drakenstein Municipality | | KPA 1: Governance and Stakeholder Participation | vernance and KPA 2: Financial Stakeholder Sustainability Transformation and | | KPA 4: Physical Infrastructure and Services | KPA 5: Planning and Economic Development | KPA 6: Safety and Environmental Management | KPA 7: Social and Community Development |
| KPI Not Yet Measured | 15 (19.7%) | 1 (12.5%) | 4 (33.3%) | 2 (28.6%) | 2 (14.3%) | 3 (15.8%) | 2 (28.6%) | 1 (11.1%) |
| KPI Not Met | 3 (3.9%) | - | 1 (8.3%) | - | 1 (7.1%) | - | - | 1 (11.1%) |
| KPI Almost Met | 8 (10.5%) | 1 (12.5%) | 3 (25%) | 1 (14.3%) | 3 (21.4%) | - | - | - |
| KPI Met | 32 (42.1%) | 4 (50%) | 1 (8.3%) | 4 (57.1%) | 2 (14.3%) | 13 (68.4%) | 4 (57.1%) | 4 (44.4%) |
| KPI Well Met | 14 (18.4%) | 2 (25%) | 2 (16.7%) | - | 4 (28.6%) | 3 (15.8%) | - | 3 (33.3%) |
| KPI Extremely Well Met | 4 (5.3%) | - | 1 (8.3%) | - | 2 (14.3%) | - | 1 (14.3%) | - |
| Total: | 76 | 8 | 12 | 7 | 14 | 19 | 7 | 9 |

Graph and Table 3: Overall performance per MKPA- 01 April – 30 June 2018

(c) Dashboard summary per Municipal Key Performance Area (MKPA) for the period 01 July 2017 – 30 June 2018.

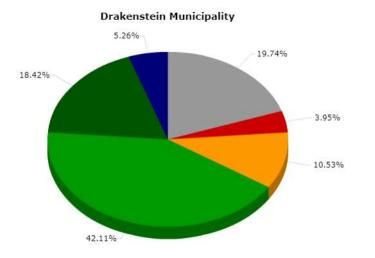


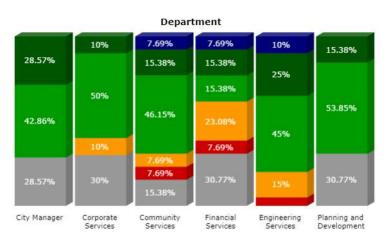


| | | Municipal KPA | | | | | | | | | | | |
|---------------------------|---------------|--|---|-----------|---|--|---|--|--|--|--|--|--|
| Drakenstein Municipality | | KPA 1: Governance and Stakeholder Participation | Governance and Stakeholder Sustainability | | KPA 4: Physical Infrastructure and Services | KPA 5: Planning and Economic Development | KPA 6: Safety and Environmental Management | KPA 7: Social and Community Development | | | | | |
| KPI Not Yet Measured | - | - | - | - | - | - | - | - | | | | | |
| KPI Not Met | 7 (9.2%) | - | 1 (8.3%) | - | 3 (21.4%) | - | 1 (14.3%) | 2 (22.2%) | | | | | |
| KPI Almost Met | 8 (10.5%) | - | 3 (25%) | 1 (14.3%) | 3 (21.4%) | - | - | 1 (11.1%) | | | | | |
| KPI Met | 43 (56.6%) | 5 (62.5%) | 5 (41.7%) | 5 (71.4%) | 4 (28.6%) | 16 (84.2%) | 5 (71.4%) | 3 (33.3%) | | | | | |
| KPI Well Met | 14 (18.4%) | 3 (37.5%) | 2 (16.7%) | - | 2 (14.3%) | 3 (15.8%) | 1 (14.3%) | 3 (33.3%) | | | | | |
| KPI Extremely Well Met | 4 (5.3%) | - | 1 (8.3%) | 1 (14.3%) | 2 (14.3%) | - | - | - | | | | | |
| Total: | 76 | 8 | 12 | 7 | 14 | 19 | 7 | 9 | | | | | |

Graph and Table 4: Overall performance per MKPA- 01 July 2017 – 30 June 2018

d) Dashboard summary of the Top Layer Key Performance Indicators per Municipal Department 01 April – 30 June 2018.





| | | | Department | | | | | | | | | | |
|------------------------|--------------------------|-----------|---------------------------------|-----------|-----------------------|-------------------------|-----------------------------|--|--|--|--|--|--|
| Drakenstein Munio | Drakenstein Municipality | | City Manager Corporate Services | | Financial Services | Engineering Services | Planning and Development | | | | | | |
| KPI Not Yet Measured | 15 (19.7%) | 2 (28.6%) | 3 (30%) | 2 (15.4%) | 4 (30.8%) | - | 4 (30.8%) | | | | | | |
| KPI Not Met | 3 (3.9%) | - | - | 1 (7.7%) | 1 (7.7%) | 1 (5%) | - | | | | | | |
| KPI Almost Met | 8 (10.5%) | - | 1 (10%) | 1 (7.7%) | 3 (23.1%) | 3 (15%) | - | | | | | | |
| KPI Met | 32 (42.1%) | 3 (42.9%) | 5 (50%) | 6 (46.2%) | 2 (15.4%) | 9 (45%) | 7 (53.8%) | | | | | | |
| KPI Well Met | 14 (18.4%) | 2 (28.6%) | 1 (10%) | 2 (15.4%) | 2 (15.4%) | 5 (25%) | 2 (15.4%) | | | | | | |
| KPI Extremely Well Met | 4 (5.3%) | - | - | 1 (7.7%) | 1 (7.7%) | 2 (10%) | - | | | | | | |
| Total: | 76 | 7 | 10 | 13 | 13 | 20 | 13 | | | | | | |

Graph and Table 5: Overall performance per Municipal Department- 01 April – 30 June 2018

6. ACTUAL STRATEGIC PERFORMANCE AND CORRECTIVE MEASURES THAT WILL BE IMPLEMENTED

6.1 GOVERNANCE AND STAKEHOLDER PARTICIPATION

| | | | | GOVERNANCE AND STAKEHOLDER PA | RTICIPATI | ON | | | | | |
|------|------------|---|---|--|------------------|-------------------|--------|--------|-----|--|--|
| | | | | | | S | | | | 01 April – 30 June 20 | 18 |
| Ref | IDP Ref | Predetermined Objectives | КРІ | Unit of Measurement | Annual Target | Revised Target | Target | Actual | R | Departmental SDBIP Comments | Departmental Corrective Measures |
| TL2 | KPI002 | To promote proper governance and public participation | Adoption of Audit Committee recommendations by Council | Percentage of Audit Committee recommendations adopted by Council on a quarterly basis | 95% | 95% | 95% | 100% | G2 | 7 / 7 * 100= 100% | |
| TL3 | KPI004 | To promote proper governance and public participation | Investigation of all formally reported fraud, theft and corruption cases | Percentage of formally reported fraud investigations initiated within 30 days of receipt | 100% | 100% | 100% | 100% | G | 3 / 3 * 100 = 100% | |
| TL4 | KPI005 | To promote proper governance and public participation | IDP and Budget annual stakeholder consultation | Number of IDP stakeholder engagements held annually | 66 | 66 | 33 | 34 | G2 | | |
| TL5 | KPI006 | To promote proper governance and public participation | Review policies | Percentage of identified policies reviewed by 30 June | 100% | 100% | 100% | 90% | 0 | 27 of 30 policies reviewed. Three policies: Tree Management, Street People, Sport and Recreation not reviewed. | The Department: Community Services did review the three policies. However, the policies will serve at the Portfolio Committee: Community Services during the first quarter of the 2018/2019 financial year. |
| TL6 | KPI007 | To promote proper governance and public participation | Development of International & Intergovernmental Relations (I&IGR) Policy | Number of I&IGR policies submitted to MayCo by 31 December | 1 | 1 | 0 | 0 | N/A | | |
| TL7 | KPI008 | To promote proper governance and public participation | External newsletters issued | Number of external newsletters issued by 30 June | 11 | 11 | 3 | 3 | G | | |
| TL8 | KPI009 | To promote proper governance and public participation | Submission of Marketing & Branding Plan to MayCo | Number of Marketing & Branding Plans submitted to MayCo by 30 June | 1 | 1 | 1 | 1 | G | | |
| TL79 | KPI117 | To promote proper governance and public participation | Monitor the implementation of Council resolutions | Number of monitoring reports submitted to Council meetings by 30 June | 11 | 11 | 3 | 3 | G | | |

Summary of Results: KPA 1: Governance and Stakeholder Participation

| | KPI Not Yet Measured | 1 |
|----------|------------------------|---|
| | KPI Not Met | 0 |
| | KPI Almost Met | 1 |
| | KPI Met | 4 |
| | KPI Well Met | 2 |
| | KPI Extremely Well Met | 0 |
| Total KP | ls | 8 |

6.2 FINANCIAL SUSTAINABILITY

| | | | | FINANCIAL S | USTAINA | BILITY | | | | | |
|------|--------|--|--|---|---------|---------|--------|--------|-----|--|---|
| | IDP | | | | Annual | Revised | | | | 01 April – 30 June | 2018 |
| Ref | Ref | Predetermined Objectives | КРІ | Unit of Measurement | Target | | Target | Actual | R | Departmental SDBIP Comments | Departmental Corrective Measures |
| TL9 | KPI011 | To ensure the financial sustainability of the Municipality in order to fulfil the statutory requirements | Raise/Collect Operating Budget revenue as per approved budget | Percentage of Total Annual Operating Budget revenue raised/received by 30 June | 98% | 98% | 98% | 90.80% | 0 | R2,006,008,381 * 100 / R2,208,912,691 = 90.80% | Year-end revenue journals to be processed for the 2017/2018 annual financial statements will still effect the results significantly. |
| TL10 | KPI013 | To ensure the financial sustainability of the Municipality in order to fulfil the statutory requirements | Spend Operating Budget expenditure as per approved Budget | Percent of Total Annual Operating Budget spent by 30 June | 95% | 95% | 95% | 82.07% | 0 | R1,782,735,041 * 100 / R2,172,312,032 = 82.07% | Year-end expenditure journals to be processed for the 2017/2018 annual financial statements will still effect the results significantly. |
| TL11 | KPI015 | To ensure the financial sustainability of the Municipality in order to fulfil the statutory requirements | Submission of the MTREF (aligned to the IDP) to Council for approval by 31 May | Number of MTREF submitted for approval to Council by 31 May | 1 | 1 | 1 | 1 | G | Budget approved on 31 May 2018. | |
| TL12 | KPI016 | To ensure the financial sustainability of the Municipality in order to fulfil the statutory requirements | Submission of the Adjustments Budget to Council for approval by 28 February | Number of Adjustments Budgets submitted for approval to Council by 28 February | 1 | 1 | 0 | 0 | N/A | | |
| TL13 | KPI017 | To ensure the financial sustainability of the Municipality in order to fulfil the statutory requirements | Actual expenditure on the approved Capital Budget for the Municipality by 30 June (NKPI - MFMA, Reg. S10(c)) | Percentage of approved Capital Budget actually spent by 30 June | 96% | 90% | 90% | 77.83% | 0 | R652,618,800 / R838,518,667 * 100 = 77.83% | The majority of the unspent R185,899,867 capital expenditure committed through tenders and orders awarded will be transferred to the 2018/2019 financial year through a capital roll-over budget to be approved by Council before 25/08/2018. The target of 90% will be exceeded. |
| TL14 | KPI019 | To ensure the financial sustainability of the Municipality in order to fulfil the statutory requirements | Submission of a GRAP Compliant Fixed Asset Register to the Auditor General | Number of GRAP Compliant Fixed Asset Registers submitted to the Auditor General by 31 August | 1 | 1 | 0 | 0 | N/A | | |
| TL15 | KPI020 | To ensure the financial sustainability of the Municipality in order to fulfil the statutory requirements | Ratio in respect of Debtor Payment Days (Collect all billed revenue to ensure that sufficient cash is generated to meet Drakenstein's debt and operating commitments) | Net Debtors Days Ratio ((Gross Debtors - Bad Debt Provision) / Billed Revenue)) x 365 (Target Number of days), measured quarterly | ≤45 | ≤45 | ≤45 | 55.20 | R | R238,454,542 / R1,576,402,157 * 365 = 55.2 days. The results are due to two reasons: | Target has been set at 55 days for the 2018/2019 financial year. The result will still change with transactions to be recorded after the processing of year-end journals for the |

| | | | | FINANCIAL S | USTAINA | BILITY | | | | | |
|------|--------|--|--|---|---------|---------|--------|--------|-----|---|--|
| | IDP | | | | Annual | Revised | | | | 01 April – 30 June | 2018 |
| Ref | Ref | Predetermined Objectives | КРІ | Unit of Measurement | Target | Target | Target | Actual | R | Departmental SDBIP Comments | Departmental Corrective Measures |
| | | | | | | | | | | (1) The changes in the recognition of indigent subsidy from expenditure in MSCOA Version 5.4 to revenue forgone in MSCOA Version 6.1, the budgeted revenue has dropped with R104,880,166 from R1,681,282,323 to R1,576,402,157 with the February 2018 Adjustments Budget and led to the increase of debtors' day ratio. (2) Outstanding water debtors, due to the punitive water tariffs, increased during the financial year led to the increase of our outstanding debtors' book. | 2017/2018 financial year. Bad debt provision will affect the result. |
| TL16 | KPI021 | To ensure the financial sustainability of the Municipality in order to fulfil the statutory requirements | Disclose in Annual Financial Statements all deviations condoned by Council | Number of Disclosure notes in Annual Financial Statements on all monthly reported deviations condoned by Council | 1 | 1 | 0 | 0 | N/A | | |
| TL17 | KPI022 | To ensure the financial sustainability of the Municipality in order to fulfil the statutory requirements | Submit the Annual Financial Statements by 31 August to the Office of the Auditor-General | Number of Annual Financial Statements submitted to the Auditor General by 31 August | 1 | 1 | 0 | 0 | N/A | | |
| TL18 | KPI023 | To ensure the financial sustainability of the Municipality in order to fulfil the statutory requirements | Financial viability measured in terms of the available cash to cover fixed operating expenditure (NKPI Proxy - MFMA, Reg. S10(g)(iii)) | Cost coverage ratio (Available cash+ investments) / Monthly fixed operating expenditure | >3 | >3 | >3 | 3.63 | G2 | | |
| TL19 | KPI024 | To ensure the financial sustainability of the Municipality in order to fulfil the statutory requirements | Financial viability measured in terms of the Municipality's ability to meet its service debt obligations (NKPI Proxy - MFMA, Reg. S10(g)(i)) | Debt coverage ratio ((Total operating revenue - operating grants received) / (Debt service payments due within the year)) measured annually | <8 | >6.70 | >6.70 | 7.22 | G2 | Debt is covered 7.22 times by operating revenue after subtracting the operating grants. This is more than that target of at least 6.7 times | |

| | | FINANCIAL SUSTAINABILITY | | | | | | | | | | |
|---|-------|--------------------------|--|--|--|------------------|-------------------|--------|--------|---|---|----------------------------------|
| | | IDP | | | 01 April – 30 June 2018 | | | | | | | |
| ı | Ref | Ref | Predetermined Objectives | КРІ | Unit of Measurement | Annual Target | Revised Target | Target | Actual | R | Departmental SDBIP Comments | Departmental Corrective Measures |
| Т | L20 k | KPI025 | sustainability of the Municipality in order to fulfil | Financial viability measured in terms of the outstanding service debtors (NKPI Proxy - MFMA, Reg. S10(g)(ii)) | Service debtors to revenue ratio - (Total outstanding service debtors / revenue received for services) measured annually | <0.25 | <0.25 | <0.25 | 0.18 | В | Service debtors to billed revenue is 0.18 or 18%, which is lower than the maximum target of 0.25. | |

Summary of Results: Financial Sustainability

| Total KPIs | s | 12 |
|------------|------------------------|----|
| | KPI Extremely Well Met | 1 |
| | KPI Well Met | 2 |
| | KPI Met | 1 |
| | KPI Almost Met | 3 |
| | KPI Not Met | 1 |
| | KPI Not Yet Measured | 4 |

6.3 INSTITUTIONAL TRANSFORMATION

| | | INSTITUTIONAL TRANSFORMATION | | | | | | | | | | |
|----|-----|------------------------------|---|---|--|--------|---------|--------|--------|-----|---|---|
| | | IDP | | | | Annual | Revised | | | | 01 April – 30 June 2018 | |
| R | Ref | Ref | Predetermined Objectives | КРІ | Unit of Measurement | Target | Target | Target | Actual | R | Departmental SDBIP Comments | Departmental Corrective Measures |
| ТІ | L21 | | To provide an effective and efficient workforce by aligning our institutional arrangements to our overall strategy in order to deliver quality services | The number of people from employment equity target groups employed in the three highest levels of management in compliance with a Municipality's approved employment equity plan (NKPI Proxy - MFMA, Reg. S10(e)) | Number of Reports on the Number of people from employment equity groups employed in the three highest levels of management by 31 March and 30 June submitted to the City Manager | 1 | 2 | 1 | 1 | G | | |
| ті | L22 | кРІ029 | To provide an effective and efficient workforce by aligning our institutional arrangements to our overall strategy in order to deliver quality services | Submit a Project Management Policy to MayCo for approval | Number of Project Management policies submitted to MayCo by 30 June | 1 | 1 | 1 | 1 | G | Project Management Policy approved by Council on 31 May 2018. | |
| ті | L23 | крі030 | To provide an effective and efficient workforce by aligning our institutional arrangements to our overall strategy in order to deliver quality services | Submit the Mid-year S72 report to the Mayor | Number of Mid-year S. 72 Performance reports submitted to the Mayor by 25 January | 1 | 1 | 0 | 0 | N/A | | |
| ті | L24 | KPI032 | To provide an effective and efficient workforce by aligning our institutional arrangements to our overall strategy in order to deliver quality services | Review ICT Master Plan | Number of ICT Master Plans reviewed by 31 March | 1 | 1 | 0 | 0 | N/A | | |
| ті | L25 | KPIO33 | To provide an effective and efficient workforce by aligning our institutional arrangements to our overall strategy in order to deliver quality services | Review the ICT Standard Operating Procedures | Percentage of Identified ICT Standard Operating Procedures reviewed by 30 June | 100% | 100% | 100% | 100% | G | 59 / 59 * 100 = 100% | |
| ТІ | L26 | KPI034 | To provide an effective and efficient workforce by aligning our institutional arrangements to our overall strategy in order to deliver quality services | Expenditure of the Fleet Capital Budget measured quarterly in terms of the approved Capital Budget for Fleet | Percentage of the Fleet Capital Budget spent by 30 June | 96% | 90% | 90% | 80.31% | Ο | R29,421,247 / R36,633,254 * 100 = 80.31% | The majority of the unspent R7,212,007 capital expenditure committed through tenders and orders awarded will be transferred to the 2018/2019 financial year through a capital roll-over budget to be approved by Council before 25/08/2018. |

| | | INSTITUTIONAL TRANSFORMATION | | | | | | | | | | |
|---|---------|------------------------------|---|--|--|---------|--------|--------|--------|-------------------------|--|-------------------------------------|
| | _ , IDP | DP | | | Annual | Revised | | | | 01 April – 30 June 2018 | | |
| | Ref | Ref | Predetermined Objectives | КРІ | Unit of Measurement | Target | Target | Target | Actual | R | Departmental SDBIP Comments | Departmental Corrective Measures |
| | | | | | | | | | | | | The target of 90% will be exceeded. |
| Т | L27 | KPI116 | To provide an effective and efficient workforce by aligning our institutional arrangements to our overall strategy in order to deliver quality services | implementing its workplace skills plan | Percentage of the Municipality's approved budget actually spent on implementing its workplace skills plan by 30 June | 0.07% | 0.07% | 0.07% | 0.07% | G | R1,569,259 / R2,182,693,364 * 100 = 0.07% | |

Summary of Results: KPA 3: Institutional Transformation

| KPI Not Yet Measured | 2 |
|------------------------|---|
| KPI Not Met | 0 |
| KPI Almost Met | 0 |
| KPI Met | 4 |
| KPI Well Met | 1 |
| KPI Extremely Well Met | 0 |
| Total KPIs | 7 |

6.4 PHYSICAL INFRASTRUCTURE AND SERVICES

| | | PHYSICAL INFRASTRUCTURE AND SERVICES | | | | | | | | | | |
|---|-----|--------------------------------------|---|---|--|--------|---------|--------|--------|----|---|--|
| | tef | IDP | Predetermined Objectives | KPI | Unit of | Annual | Revised | | | | 01 April – 30 June 20 | 18 |
| ľ | ет | Ref | Predetermined Objectives | KPI | Measurement | Target | Target | Target | Actual | R | Departmental SDBIP Comments | Departmental Corrective Measures |
| Т | .28 | KP1037 | To ensure efficient infrastructure and energy supply that will contribute to the improvement of quality of life for all citizens within Drakenstein as well as to improve our public relations thereby pledging that our customers are serviced with dignity and care | Limit the electricity losses to less than 10% annually (Average energy purchased to date - Average energy sold to date) / (Average energy purchased to date) X 100 = Average energy losses for reporting period | Percentage average electricity losses by 30 June | <10% | <10% | <10% | 6.62% | В | (Average energy purchased to date = 720,083,263 units Minus (Average energy sold to date) = 672,402,760 units Divided by (Average energy purchased to date = 720,083,263 units) Multiplied by 100 Equals Average % energy losses for reporting period = 6.62% | |
| Т | -29 | KPI038 | To ensure efficient infrastructure and energy supply that will contribute to the improvement of quality of life for all citizens within Drakenstein as well as to improve our public relations thereby pledging that our customers are serviced with dignity and care | Expenditure on Electricity Capital projects measured quarterly in terms of the approved Electricity Capital Budget spent | Percentage of approved Electricity Capital Budget spent by 30 June | 96% | 90% | 90% | 97.78% | G2 | R147,728,478 / R151,088,446 * 100 = 97.78% | The majority of the unspent R3,359,968 capital expenditure committed through tenders and orders awarded will be transferred to the 2018/2019 financial year through a capital roll-over budget to be approved by Council before 25/08/2018. The target of 90% will be exceeded. |
| Т | -30 | KPI039 | To ensure efficient infrastructure and energy supply that will contribute to the improvement of quality of life for all citizens within Drakenstein as well as to improve our public relations thereby pledging that our customers are serviced with dignity and care | storm water infrastructure capital projects measured quarterly in terms of the approved Capital Budget | Percentage of approved Roads and Storm Water Capital Budget spent by 30 June | 96% | 90% | 90% | 80.15% | 0 | R65,592,848 / 80,833,617 * 100 = 81.15% | The majority of the unspent R15,240,769 capital expenditure committed through tenders and orders awarded will be transferred to the 2018/2019 financial year through a capital roll-over budget to be approved by Council before 25/08/2018. The target of 90% will be exceeded. |
| Т | -31 | KPI042 | To ensure efficient infrastructure and energy supply that will contribute to the improvement of quality of life for all citizens within Drakenstein as well as to improve our public relations thereby pledging that our customers are serviced with dignity and care | Services infrastructure capital projects measured quarterly in terms of the approved Capital Budget | Percentage of approved Water Capital Budget spent by 30 June | 96% | 90% | 90% | 44.02% | R | R82,600,835 / 187,659,763 * 100 = 44.02% | The majority of the unspent R105,058,928 capital expenditure committed through tenders and orders awarded will be transferred to the 2018/2019 financial year through a capital roll-over budget to be |

| | | PHYSICAL INFRASTRUCTURE AND SERVICES | | | | | | | | | |
|-----|----------|---|--|---|--------|---------|--------|--------|-----|--|--|
| D | IDP | Due determined Objectives | I/DI | Unit of | Annual | Revised | | | | 01 April – 30 June 20 | 18 |
| Ref | Ref | Predetermined Objectives | КРІ | Measurement | Target | Target | Target | Actual | R | Departmental SDBIP Comments | Departmental Corrective Measures |
| | | | | | | | | | | | approved by Council before 25/08/2018. The target of 90% will be exceeded. |
| TL3 | 2 KPI043 | To ensure efficient infrastructure and energy supply that will contribute to the improvement of quality of life for all citizens within Drakenstein as well as to improve our public relations thereby pledging that our customers are serviced with dignity and care | Expenditure on Waste Water Services infrastructure capital projects measured quarterly in terms of the approved Capital Budget spent | Percentage of approved Waste Water Capital Budget spent by 30 June | 96% | 90% | 90% | 82% | 0 | R206,248,774 / R251,527,372 * 100 = 82% | The majority of the unspent R45,278,598 capital expenditure committed through tenders and orders awarded will be transferred to the 2018/2019 financial year through a capital roll-over budget to be approved by Council before 25/08/2018. The target of 90% will be exceeded. |
| TL3 | 3 KPI046 | To ensure efficient infrastructure and energy supply that will contribute to the improvement of quality of life for all citizens within Drakenstein as well as to improve our public relations thereby pledging that our customers are serviced with dignity and care | infrastructure capital projects measured quarterly in terms of the approved Capital Budget | Percentage of approved Solid Waste Capital Budget spent by 30 June | 96% | 90% | 90% | 90.54% | G2 | R15,552,173 / R17,176,259 * 100 = 90.54% | The majority of the unspent R1,624,086 capital expenditure committed through tenders and orders awarded will be transferred to the 2018/2019 financial year through a capital roll-over budget to be approved by Council before 25/08/2018. The target of 90% will be exceeded. |
| TL3 | 5 KPI049 | To ensure efficient infrastructure and energy supply that will contribute to the improvement of quality of life for all citizens within Drakenstein as well as to improve our public relations thereby pledging that our customers are serviced with dignity and care | Implementation of waste minimisation projects | Number of waste minimisation projects implemented by 30 June | 1 | 1 | 1 | 1 | G | Separation at source waste minimisation project implemented. | |
| TL3 | 5 KPI051 | To ensure efficient infrastructure and energy supply that will contribute to the improvement of quality of life for all citizens within Drakenstein as well as to improve our public relations thereby pledging that our customers are serviced with dignity and care | Annual Assessment of Community Facility/Building maintenance needs | Number of Municipal halls and Thusong Centres maintenance plans submitted to MayCo by 28 February | 1 | 1 | 0 | 0 | N/A | | |
| TL3 | 7 KPI052 | To ensure efficient infrastructure and energy supply that will contribute to the improvement of quality of life for all citizens within Drakenstein as well as to improve our public relations thereby pledging that our customers are serviced with dignity and care | Implement the Sport and Recreation capital projects measured quarterly in terms of the approved Capital Budget spent | Percentage of approved Sport and Recreational Capital Budget spent by 30 June | 96% | 90% | 90% | 73.34% | 0 | R12,338,131 / R16,824,273 * 100 = 73.34% | The majority of the unspent R4,486,142 capital expenditure committed through tenders and orders awarded will be transferred to the 2018/2019 financial year through a capital roll-over budget to be approved by Council before |

| | | | | PHYSICAL INFRASTE | RUCTURE | AND SERV | ICES | | | | |
|------|--------|---|--|--|---------|----------|--------|--------|-----|---|---|
| Ref | IDP | Predetermined Objectives | KPI | Unit of | Annual | Revised | | | | 01 April – 30 June 20 | 18 |
| Kei | Ref | Predetermined Objectives | KPI | Measurement | Target | Target | Target | Actual | R | Departmental SDBIP Comments | Departmental Corrective Measures |
| | | | | | | | | | | | 25/08/2018. The target of 90% will be exceeded. |
| TL38 | KPI100 | To ensure efficient infrastructure and energy supply that will contribute to the improvement of quality of life for all citizens within Drakenstein as well as to improve our public relations thereby pledging that our customers are serviced with dignity and care | l . | Number of Service charters submitted to MayCo by 31 October | 1 | 1 | 0 | 0 | N/A | | |
| TL39 | KPI104 | To ensure efficient infrastructure and energy supply that will contribute to the improvement of quality of life for all citizens within Drakenstein as well as to improve our public relations thereby pledging that our customers are serviced with dignity and care | Conduct a Customer Survey | Number of Customer Surveys conducted by 30 June | 1 | 1 | 1 | 1 | G | | |
| TL76 | KPI118 | To ensure efficient infrastructure and energy supply that will contribute to the improvement of quality of life for all citizens within Drakenstein as well as to improve our public relations thereby pledging that our customers are serviced with dignity and care | Limit water network losses to less than 18% measured annually (Difference between water units supplied and water units billed as percentage of water supplied) | Average percentage water losses by 30 June | <18% | <18% | <18% | 13.8% | В | 8,987,743 kl / 10,426,616 kl * 100 = 13.8% | |
| TL77 | KPI119 | To ensure efficient infrastructure and energy supply that will contribute to the improvement of quality of life for all citizens within Drakenstein as well as to improve our public relations thereby pledging that our customers are serviced with dignity and care | Water quality managed and measured quarterly ito the SANS 241 physical and micro parameters | Percentage water quality level as per analysis certificate measured quarterly | 95% | 95% | 95% | 96.40% | G2 | | |
| TL78 | KPI120 | To ensure efficient infrastructure and energy supply that will contribute to the improvement of quality of life for all citizens within Drakenstein as well as to improve our public relations thereby pledging that our customers are serviced with dignity and care | Waste water quality managed and measured quarterly ito the SANS Accreditation physical and micro parameters | Percentage waste water quality compliance as per analysis certificate measured quarterly | 80% | 80% | 80% | 85.30% | G2 | | |

Summary of Results: Physical Infrastructure and Services

| | KPI Not Yet Measured | 2 |
|----------|------------------------|----|
| | KPI Not Met | 1 |
| | KPI Almost Met | 3 |
| | KPI Met | 2 |
| | KPI Well Met | 4 |
| | KPI Extremely Well Met | 2 |
| Total KP | ls | 14 |

6.5 PLANNING AND ECONOMIC DEVELOPMENT

| | | PLANNING AND ECONOMIC DEVELOPMENT | | | | | | | | | |
|------|------------|--|---|--|------------------|-------------------|--------|--------|-----|---|--|
| | | | | | | | | | | 01 April – 30 June 2018 | |
| Ref | IDP Ref | Predetermined Objectives | КРІ | Unit of Measurement | Annual Target | Revised Target | Target | Actual | R | Departmental SDBIP Comments | Departmental Corrective Measures |
| TL40 | KPI036 | To facilitate sustainable economic empowerment for all communities within Drakenstein and enabling a viable and conducive economic environment through the development of related initiatives including job creation and skills development. | Land applications attended to within 3 calendar months from date of application | Percentage of applications for Municipal land processed within 3 calendar months of date of application | 80% | 80% | 80% | 88% | G2 | Total of sixteen applications received from January 2018 to March 2018. Fourteen applications dealt with within the required three months of April 2018 to June 2018. | |
| TL41 | KPI053 | To facilitate sustainable economic empowerment for all communities within Drakenstein and enabling a viable and conducive economic environment through the development of related initiatives including job creation and skills development. | The number of jobs created through the municipality's local economic development initiatives including capital projects (NKPI Proxy - MFMA, Reg. S10(d)) | Number of job opportunities created by 30 June | 1,000 | 1,000 | 1,000 | 1,309 | G2 | | |
| TL42 | KPI058 | To facilitate sustainable economic empowerment for all communities within Drakenstein and enabling a viable and conducive economic environment through the development of related initiatives including job creation and skills development. | Submit a Draft Integrated Economic Growth Framework to the Portfolio Committee (Planning Services)/ MayCo | Number of Draft Integrated Economic Growth Frameworks submitted to the Portfolio Committee (Planning Services)/ MayCo by 30 June | 1 | 1 | 1 | 1 | G | | |
| TL43 | KPI063 | To facilitate sustainable economic empowerment for all communities within Drakenstein and enabling a viable and conducive economic environment through the development of related initiatives including job creation and skills development. | Submit to the Portfolio Committee (Planning Services)/ MayCo a report on the Building Plan Application Improvement Process | Number of Building Plan Application Improvement Process reports submitted to the Portfolio Committee (Planning Services)/ MayCo by 31 December | 1 | 1 | 0 | 0 | N/A | | |
| TL44 | KPI064 | To facilitate sustainable economic empowerment for all communities within Drakenstein and enabling a viable and conducive economic environment through the development of related initiatives including job creation and skills development. | Develop a Local Spatial Development Framework (LSDF) for the Klein Drakenstein Road and Lady Grey Street | Number of Progress Reports for the Local Spatial Development Framework for the Klein Drakenstein Road and Lady Grey Street submitted to the Portfolio Committee (Planning Services)/ MayCo by 31 March | 1 | 1 | 0 | 0 | N/A | | |
| TL45 | KPI067 | To facilitate sustainable economic empowerment for all communities within Drakenstein and enabling a viable and conducive economic environment through the | Develop a Small Business Entrepreneurs Capacity Building Programme | Number of Small Business Entrepreneurs Capacity Building Programmes developed by 31 March | 1 | 1 | 0 | 0 | N/A | | |

| | PLANNING AND ECONOMIC DEVELOPMENT | | | | | | | | | | |
|------|-----------------------------------|--|--|--|------------------|-------------------|--------|--------|---|------------------------------|--|
| | | | | | | | | | | 01 April – 30 June 2018 | |
| Ref | IDP Ref | Predetermined Objectives | КРІ | Unit of Measurement | Annual Target | Revised Target | Target | Actual | R | Departmental SDBIP Comments | Departmental Corrective Measures |
| | | development of related initiatives including job creation and skills development. | | | | | | | | | |
| TL46 | KPI070 | To facilitate sustainable economic empowerment for all communities within Drakenstein and enabling a viable and conducive economic environment through the development of related initiatives including job creation and skills development. | Submit Final Zoning Scheme (Land Use Management System) to the Portfolio Committee (Planning Services)/ MayCo | Number of Final Zoning Schemes submitted to the Portfolio Committee (Planning Services)/ MayCo by 30 June | 1 | 1 | 1 | 1 | G | | |
| TL47 | KPI072 | To facilitate sustainable economic empowerment for all communities within Drakenstein and enabling a viable and conducive economic environment through the development of related initiatives including job creation and skills development. | Annual Review of the Drakenstein Spatial Development Framework (SDF) | Number of Reviewed SDFs submitted to the Portfolio Committee (Planning Services)/ MayCo 31 May | 1 | 1 | 1 | 1 | G | | |
| TL48 | KPI074 | To facilitate sustainable economic empowerment for all communities within Drakenstein and enabling a viable and conducive economic environment through the development of related initiatives including job creation and skills development. | Submit to the Portfolio Committee (Planning Services)/ MayCo a progress report on the funding and implementation of the Integrated Arts and Crafts Route | Number of progress reports submitted to the Portfolio Committee (Planning Services)/ MayCo by 30 June | 1 | 1 | 1 | 1 | G | | |
| TL49 | KPI103 | To facilitate sustainable economic empowerment for all communities within Drakenstein and enabling a viable and conducive economic environment through the development of related initiatives including job creation and skills development. | Drafting of a Local SDF for Klapmuts | Number of progress reports for Klapmuts Local SDF submitted to the Portfolio Committee (Planning Services)/ MayCo by 30 June | 1 | 1 | 1 | 1 | G | | |
| TL50 | KPI107 | To facilitate sustainable economic empowerment for all communities within Drakenstein and enabling a viable and conducive economic environment through the development of related initiatives including job creation and skills development. | Provision of basic service delivery to Drakenstein Residents (NKPI Proxy - MFMA, Reg. S10(a)) | Percentage of formal households with access to basic level of electricity by 30 June | 100% | 100% | 100% | 100% | G | 41,867 / 41,867 * 100 = 100% | |
| TL51 | KPI108 | To facilitate sustainable economic empowerment for all communities within Drakenstein and enabling a viable and conducive economic environment through the | Provision of basic service delivery to Drakenstein Residents (NKPI Proxy - MFMA, Reg. S10(a)) | Percentage of formal households with access to basic level of sanitation by 30 June | 100% | 100% | 100% | 100% | G | 41,867 / 41,867 * 100 = 100% | |

| | PLANNING AND ECONOMIC DEVELOPMENT | | | | | | | | | | |
|------|-----------------------------------|--|--|---|------------------|-------------------|--------|--------|-------------------------|---|--|
| | | | | | | | | | 01 April – 30 June 2018 | | |
| Ref | IDP Ref | Predetermined Objectives | КРІ | Unit of Measurement | Annual Target | Revised Target | Target | Actual | R | Departmental SDBIP Comments | Departmental Corrective Measures |
| | | development of related initiatives including job creation and skills development. | | | | | | | | | |
| TL52 | KPI109 | To facilitate sustainable economic empowerment for all communities within Drakenstein and enabling a viable and conducive economic environment through the development of related initiatives including job creation and skills development. | Provision of basic service delivery to Drakenstein Residents (NKPI Proxy indicator - S10(a)) | Percentage of formal households with access to basic level of water by 30 June | 100% | 100% | 100% | 100% | G | 41,867 / 41,867 * 100 = 100% | |
| TL53 | KPI110 | To facilitate sustainable economic empowerment for all communities within Drakenstein and enabling a viable and conducive economic environment through the development of related initiatives including job creation and skills development. | Provision of basic service delivery to Drakenstein Residents (NKPI Proxy indicator - S10 (a)) | Percentage of formal households with access to basic level solid waste removal by 30 June | 100% | 100% | 100% | 100% | G | 41,867 / 41,867 * 100 = 100% | |
| TL54 | KPI111 | To facilitate sustainable economic empowerment for all communities within Drakenstein and enabling a viable and conducive economic environment through the development of related initiatives including job creation and skills development. | Provision of basic service delivery to Drakenstein Residents (NKPI Proxy - MFMA, Reg. S10(a)) | Percentage of registered informal settlements with access to basic level of electricity by 30 June | 100% | 50% | 50% | 54.76% | G2 | Informal areas electrified as at end June 2018 = 23 (A) Total registered informal areas as identified = 42 (B) Percentage of registered informal areas electrified = A / B X 100 = 23 / 42 * 100 = 54.76% | |
| TL55 | KPI112 | To facilitate sustainable economic empowerment for all communities within Drakenstein and enabling a viable and conducive economic environment through the development of related initiatives including job creation and skills development. | Provision of basic service delivery to Drakenstein Residents (NKPI Proxy - MFMA, Reg. S10(a)) | Percentage of registered informal settlements with access to basic level of sanitation by 30 June | 100% | 100% | 100% | 100% | G | 42 / 42 * 100 = 100% | |
| TL56 | KPI113 | To facilitate sustainable economic empowerment for all communities within Drakenstein and enabling a viable and conducive economic environment through the development of related initiatives including job creation and skills development. | Provision of basic service delivery to Drakenstein Residents (NKPI Proxy - MFMA, Reg. S10(a)) | Percentage of registered informal settlements with access to basic level of water by 30 June | 100% | 100% | 100% | 100% | G | 42 / 42 * 100 = 100% | |
| TL57 | KPI114 | To facilitate sustainable economic empowerment for all communities within Drakenstein and enabling a viable and conducive economic environment through the | Provision of basic service delivery to Drakenstein Residents (NKPI Proxy - MFMA, Reg. S10(a)) | Percentage of registered informal settlements with access to basic level solid waste removal by 30 June | 100% | 100% | 100% | 100% | G | 42 / 42 * 100 = 100% | |

| | | PLANNING AND ECONOMIC DEVELOPMENT | | | | | | | | | |
|-----|------------|--|--|---|------------------|-------------------|--------|--------|---|---|--|
| | | | | 01 April – 30 June 2018 | | | | | | | |
| Ref | IDP Ref | Predetermined Objectives | КРІ | Unit of Measurement | Annual Target | Revised Target | Target | Actual | R | Departmental SDBIP Comments | Departmental Corrective Measures |
| | | development of related initiatives including job creation and skills development. | | | | | | | | | |
| TL5 | 3 KPI115 | To facilitate sustainable economic empowerment for all communities within Drakenstein and enabling a viable and conducive economic environment through the development of related initiatives including job creation and skills development. | Updated Indigent Register (NKPI Proxy - MFMA, Reg. S10(b)) | Percentage of all qualifying indigent applications processed by 30 June | 100% | 100% | 100% | 100% | G | Of the 20,198 indigent applications received during the financial year, the Municipality has rejected/disqualified 1,160 applications and processed 19,030. Result is therefore [19,030 / 19,030 (20,198 - 1,160 = 19,030) * 100 = 100% | |

Summary of Results: Planning and Economic Development

| | KPI Not Yet Measured | 3 |
|----------|------------------------|----|
| | KPI Not Met | 0 |
| | KPI Almost Met | 0 |
| | KPI Met | 13 |
| | KPI Well Met | 3 |
| | KPI Extremely Well Met | 0 |
| Total KP | ls | 19 |

6.6 SAFETY AND ENVIRONMENTAL MANAGEMENT

| | | | SA | AFETY AND ENVIRONMENTAL M | ANAGEMEN | IT | | | | | |
|------|--------|---|--|--|----------|-----------|--------|--------|-----|---|-------------------------------------|
| | IDP | | | | Annual | l Revised | | | | | |
| Ref | Ref | Predetermined Objectives | КРІ | Unit of Measurement | Target | Target | Target | Actual | R | Departmental SDBIP Comments | Departmental Corrective Measures |
| TL59 | KPI078 | To contribute to the health and safety of communities in Drakenstein through the proactive identification, prevention, mitigation and management of health including environmental health, fire and disaster risks. | Establishment of a Land Invasion Response Unit | Number of Land Invasion Response Units established by 30 June | 1 | 1 | 1 | 1 | G | | |
| TL60 | KPI080 | To contribute to the health and safety of communities in Drakenstein through the proactive identification, prevention, mitigation and management of health including environmental health, fire and disaster risks. | Implement a smoke alarm pilot project in informal settlements | Number of smoke alarm units installed by 30 June | 50 | 50 | 15 | 24 | В | 24 Smoke alarms installed in Loverslane, Paarl East (ward 21). More than the required smoke alarms were installed as a result of frequent fires in informal settlements recently. | |
| TL62 | KPI083 | To contribute to the health and safety of communities in Drakenstein through the proactive identification, prevention, mitigation and management of health including environmental health, fire and disaster risks. | Submit to the Portfolio Committee (Planning Services)/ MayCo the final Climate Change Adaptation Plan | Number of Final Climate Change Adaptation Plan submitted to the Portfolio Committee (Planning Services)/ MayCo by 30 June | 1 | 1 | 1 | 1 | G | | |
| TL63 | KPI086 | To contribute to the health and safety of communities in Drakenstein through the proactive identification, prevention, mitigation and management of health including environmental health, fire and disaster risks. | Develop a Draft Implementation Strategy for the Management of Alien Vegetation on Municipal land | Number of Draft Implementation Strategies for the Management of Alien Vegetation on Municipal land submitted to Executive Director Planning & Development by 30 June | 1 | 1 | 1 | 1 | G | | |
| TL64 | KPI088 | To contribute to the health and safety of communities in Drakenstein through the proactive identification, prevention, mitigation and management of health including environmental health, fire and disaster risks. | Upgrade play parks in the Municipal Area | Number of play parks upgraded by 30 June | 50 | 50 | 15 | 15 | G | | |
| TL65 | KPI105 | To contribute to the health and safety of communities in Drakenstein through the proactive identification, prevention, mitigation and management of health including environmental health, fire and disaster risks. | Submit Disaster Management Plan to MayCo | Number of Disaster Management plans submitted to MayCo by 31 December | 1 | 1 | 0 | 0 | N/A | | |

| | SAFETY AND ENVIRONMENTAL MANAGEMENT | | | | | | | | | | | |
|---|-------------------------------------|-----|---|---|---|------------------|---------|--------|--------|-----|--------------------------------|-------------------------------------|
| | | IDP | | | | Ammunal | Revised | | | | | |
| I | Ref | Ref | Predetermined Objectives | КРІ | Unit of Measurement | Annual Target | Target | Target | Actual | R | Departmental SDBIP Comments | Departmental Corrective Measures |
| Т | L66 I | | To contribute to the health and safety of communities in Drakenstein through the proactive identification, prevention, mitigation and management of health including environmental health, fire and disaster risks. | Submit a Implementation Plan on the Municipal Court | Number of implementation plans on the Municipal Court submitted to MayCo by 30 September | 1 | 1 | 0 | 0 | N/A | | |

Summary of Results: Safety and Environmental Management

| KPI Not Yet Measured | 2 |
|------------------------|---|
| KPI Not Met | 0 |
| KPI Almost Met | 0 |
| KPI Met | 4 |
| KPI Well Met | 0 |
| KPI Extremely Well Met | 1 |
| Total KPIs | 7 |

6.7 SOCIAL AND COMMUNITY DEVELOPMENT

| | | | | SOCIAL AND COMMUNITY DEVELO | OPMENT | | | | | | | |
|------|------------|---|---|---|------------------|-------------------|-------------------------|--------|-----|--|--|--|
| | | | | | | Revised Target | 01 April – 30 June 2018 | | | | | |
| Ref | IDP Ref | Predetermined Objectives | КРІ | Unit of Measurement | Annual Target | | Target | Actual | R | Departmental SDBIP Comments | Departmental Corrective Measures | |
| TL67 | KPI061 | To assist and facilitate with the development and empowerment of the poor and the most vulnerable. These include the elderly, youth and disabled. | Submit Final Master Development Potential Plan for Farm 1341, Paarl to the Portfolio Committee (Planning Services)/ MayCo by 31 March | Number of Final Master Development Potential Plans for Farm 1341 submitted to the Portfolio Committee (Planning Services)/ MayCo by 31 March | 1 | 1 | 0 | 0 | N/A | | | |
| TL68 | KPI089 | To assist and facilitate with the development and empowerment of the poor and the most vulnerable. These include the elderly, youth and disabled. | Reporting on the Integrated Drakenstein Health Forum to MayCo | Number of reports on Integrated Drakenstein Health Forum submitted to MayCo by 30 June | 4 | 3 | 1 | 1 | G | | | |
| TL69 | KPI090 | To assist and facilitate with the development and empowerment of the poor and the most vulnerable. These include the elderly, youth and disabled. | Information sessions held with Early Childhood Development Forums | Number of information sessions held with ECDs Forums by 30 June | 8 | 24 | 6 | 6 | G | | | |
| TL70 | KPI091 | To assist and facilitate with the development and empowerment of the poor and the most vulnerable. These include the elderly, youth and disabled. | Establishment of a Drakenstein Youth Forum | Number of Drakenstein Youth Forums established by 30 June | 1 | 1 | 1 | 1 | G | | | |
| TL71 | . KPI092 | To assist and facilitate with the development and empowerment of the poor and the most vulnerable. These include the elderly, youth and disabled. | Provide low cost houses in terms of the Integrated Human Settlement Plan and in accordance with the Human Settlements grant | Number of houses provided by 30 June | 400 | 46 | 46 | 51 | G2 | 11 houses handed over from April - June 2018. | | |
| TL72 | KPI093 | To assist and facilitate with the development and empowerment of the poor and the most vulnerable. These include the elderly, youth and disabled. | Implement the De Kraal Sport Capital Project measured quarterly in terms of the approved Capital Budget spent | Percentage of approved Capital Budget spent by 30 June | 96% | 90% | 90% | 8.75% | R | R1,026,897 / R11,735,482 * 100 = = 8.75% | The majority of the unspent R10,708,585 capital expenditure committed through tenders and orders awarded will be transferred to the 2018/2019 financial year | |

| | SOCIAL AND COMMUNITY DEVELOPMENT | | | | | | | | | | | | |
|---|----------------------------------|------------|---|--|---|------------------|-------------------|--------|--------|----|--------------------------------------|---|--|
| | | | | | | | | | | | 01 April – 30 June 2018 | | |
| F | tef | IDP Ref | Predetermined Objectives | КРІ | Unit of Measurement | Annual Target | Revised Target | Target | Actual | R | Departmental SDBIP Comments | Departmental Corrective Measures | |
| | | | | | | | | | | | | through a capital roll-over budget to be approved by Council before 25/08/2018. The target of 90% will be exceeded. | |
| Т | L73 | | To assist and facilitate with the development and empowerment of the poor and the most vulnerable. These include the elderly, youth and disabled. | Establishment of a Drakenstein Arts and Culture Forum | Number of Arts and Culture Forums established by 30 June | 1 | 1 | 1 | 1 | G | | | |
| Т | L74 | KPI096 | To assist and facilitate with the development and empowerment of the poor and the most vulnerable. These include the elderly, youth and disabled. | Respond to livestock complaints | Percentage response rate to all errant livestock complaints within 24 hours | 90% | 90% | 90% | 100% | G2 | 4 / 4 * 100= 100% | | |
| Т | L75 | KPI097 | To assist and facilitate with the development and empowerment of the poor and the most vulnerable. These include the elderly, youth and disabled. | Implement the House of Learning (VPUU, Groenheuwel Library) Capital Project measured quarterly in terms of the approved Capital Budget spent | Percentage of approved VPUU Groenheuwel Library Capital Budget spent by 30 June | 96% | 90% | 90% | 100% | G2 | R3,000,000 / R3,000,000 * 100 = 100% | | |

Summary of Results: Social and Community Development

| Total KI | KPI Extremely Well Met | 0 |
|----------|------------------------|---|
| | KPI Well Met | 3 |
| | KPI Met | 4 |
| | KPI Almost Met | 0 |
| | KPI Not Met | 1 |
| | KPI Not Yet Measured | 1 |

7. CONCLUSION

(a) Out of the 76 Key Performance Indicators (KPIs) listed on the Top layer SDBIP 2017/2018 (for the 4th quarter), 15 were not measured, 8 KPIs were not met and 3 were extremely well met.

| Total KF | KPI Extremely Well Met | 76 |
|----------|------------------------|----|
| | KPI Well Met | 14 |
| | KPI Met | 32 |
| | KPI Almost Met | 8 |
| | KPI Not Met | 3 |
| | KPI Not Yet Measured | 15 |

DRICHAN LEIBBRANDT

Date: 24/07/20/8